Things to Remember for Entering Horticulture Exhibits

- The building and the Entry Books CLOSE at 6:00 pm
- Pay attention to Class Numbers and Division Numbers. They are different at Tulsa vs. OKC
- Have your entries already saved to a thumb drive when you get to the fairgrounds.
- Have your tags already printed and attached to the exhibit when you get to the fairgrounds.

When entering Horticulture Exhibits....

- Don't bring an heirloom container, et al. Things get broken. Don't bring Great Grandmas Water Pitcher for a flower arrangement container.
- All exhibits have to have a students name NOT just a chapter exhibit.
- Only one exhibit per student per class. Otherwise they both get disqualified.
- Only the top placings will be exhibited.
- All vegetable and fruit entries are donated.

Horticulture Exhibits

FFA Division/Tulsa State Fair



Vegetable and Fruit entries



- ❖ Vegetable Entries should be healthy, free of bruising, disease and insects.
- Exhibits should be clean but not polished.
- Exhibits should have the correct number of items for that exhibit. (See fair book)
- ❖All exhibits should be accurately tagged and entered in the entry book. Otherwise they will be Disqualified.
 ❖Most vegetables are exhibited on a plate with the tag firmly attached.





All the fruit or vegetables in an entry should be of uniform size, shape and color.

Refer to the fair book for the correct number for each entry.





Vegetable Baskets

Vegetable baskets should have at least 5 different types of fruit or vegetables and enough of each for the judge to determine overall quality.




Ornamental Horticulture

Decorated Pumpkins
Not carved; Pumpkins only
AND only one Pumpkin


MUST BE a REAL PUMPKIN





Decorated Pumpkins













It's a bird; It's an eagle; No, it's a Pumpkin!



















Terrariums are divided into classes for open or closed and by grade level. In most of the classes, the container should be about one gallon in size.

Open terrariums are for plants like cacti or succulents



Large Closed Terrarium – Seniors N.T.A.T.T.



Educational Division Exhibits

Greenhouses; Landscape Drawings; Vegetable Life Cycle Drawings; Herbarium Books



Miniature greenhouses are divided into three classes:

- Quonset
- *Raised Sidewall
- Even Span (A frame)



Vegetable Life Cycle Drawings

Tulsa State Fair

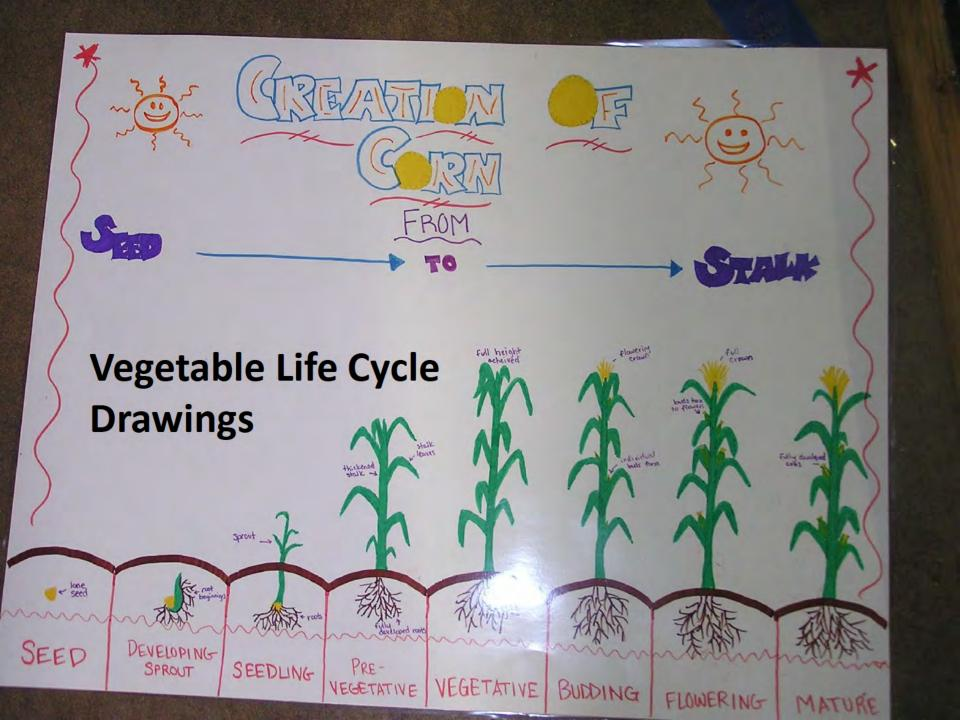
Specific Vegetable Each Year


2017 = Sunflower











Tulsa State Fair on Black Foam Board
State Fair of Oklahoma on White poster board
Follow instructions in each fair book

HOME LANDSCAPE DRAWINGS



Home Landscape Drawing - Tulsa State Fair





Tulsa State Fair
Follow Instructions in the Fair Book

GAZEBO LANDSCAPE DRAWING

Gazebo Landscape



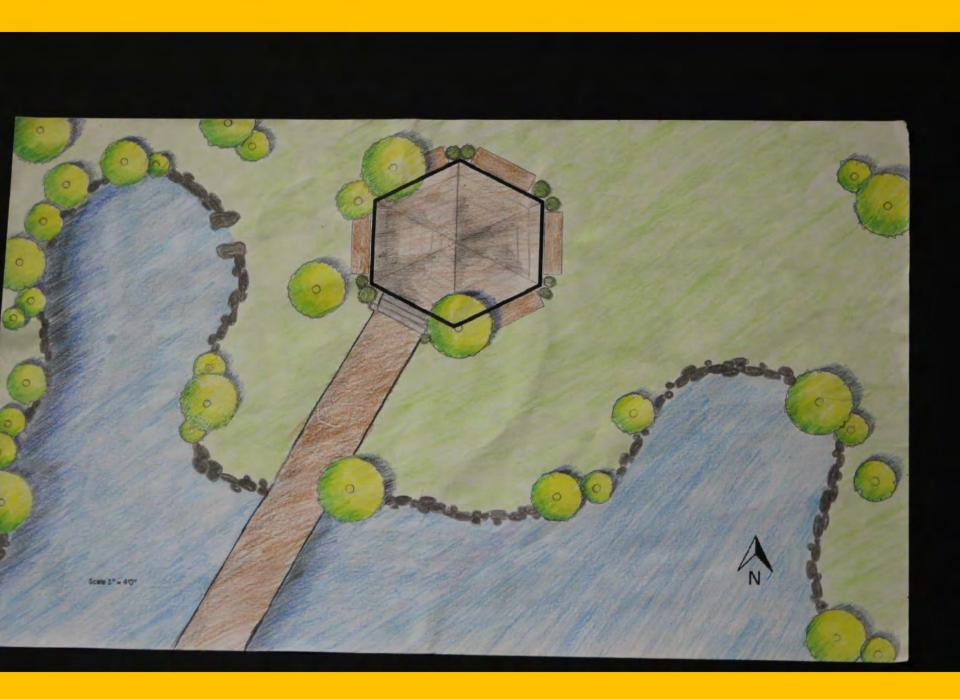




azeno Lanuscape Drawing

Gazebo Landscape Drawing Gazebo 1}6 hypericum patulum 2)4 oak trees 4)1 stream 5)1 pond 6) 1 walk way NORTH Emily Duke Pryor FFA September 21,







Tulsa State Fair
Follow instructions in Fair Book

WATER FEATURE LANDSCAPE DRAWING





Water Feature Landscape Drawing



- 1. Fence Post- 23
- 2. Fence- 20
- 3. Walking Stone- 33
- 4. Dwarf Boxwood- 2
- 5 Danah 6
- Palm Tree- 2
- . rain nee-2
- 9. Yoshino Flowering
 - Cherry- 2
 - Hybrid Flowering
 - Crabapple- 4
- 11. Splash Pad- 1

Kaitlin Reese

Pryor FFA 9-01-16

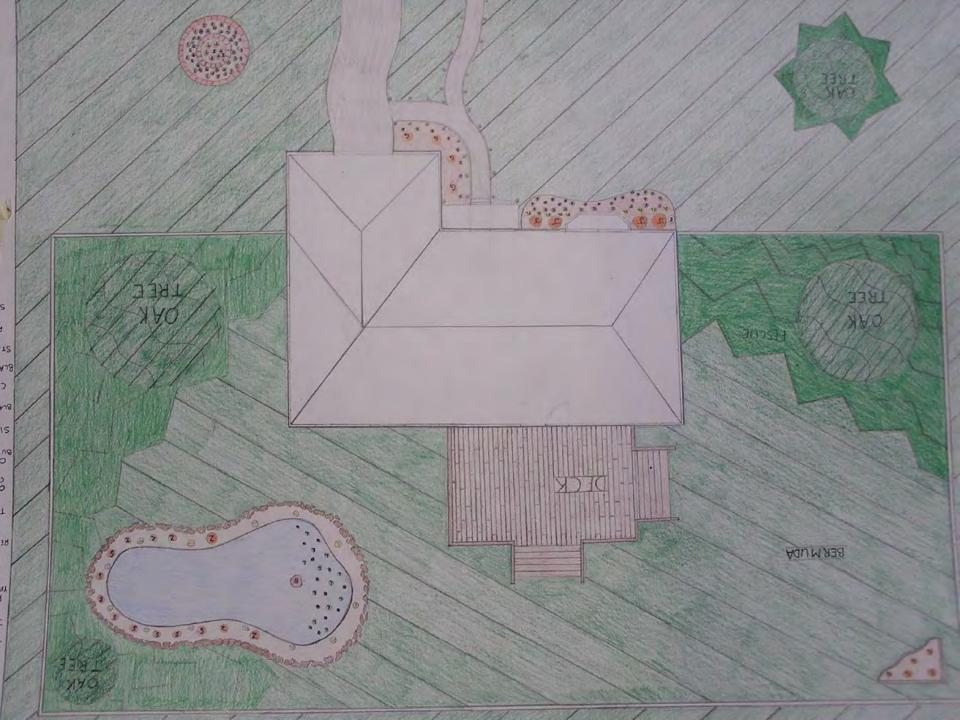
Water Feature Landscape Drawing



State Fair of Oklahoma
Follow directions in the Fair Book

HOME LANDSCAPE DRAWING





State Fair of Oklahoma

GAZEBO LANDSCAPE DRAWING



State Fair of Oklahoma

LILY POND DRAWING



- All landscape drawings must include:
- The scale of the drawing (see fair book for each class)
- A legend detailing the specifics of the drawing and listing how many plants are to be purchased or installed.
- Students name and chapter should appear only on the back of the drawing.
- All drawings are top view.

State Fair of Oklahoma
Tulsa State Fair

ORNAMENTAL PLANTS



- ❖ Plant Exhibits should be in good health and disease and insect free.
- Do NOT use any type of polish on exhibits.
- Plant exhibits must have a saucer for water drainage.
- Plants should be identified with the entry tag WELL attached.



Tulsa State Fair
State Fair of Oklahoma

NO CONTAINERS OVER 12" IN DIAMETER FOR ORNAMENTAL PLANTS





No plants exhibited should be Over 4 feet tall.











Dish Gardens: Should have at least 3 different plants in the container.









Tulsa State Fair
State Fair of Oklahoma

FLORAL DESIGN ARRANGEMENTS



Dried Arrangement Classes are divided by age: 8-10th grade and 11-12th grade

Dried Arrangement

















Homecoming Corsages – Classes divided by Grade: 8-10th grade OR 11-12th grade











FFA Week Corsage












Tulsa State Fair

ARTIFICIAL ARRANGEMENTS



















Novelty
Arrangement
8-10th grade or
11-12th grade



Novelty Arrangement







Novelty
Arrangement
OR
Large Seasonal
Arrangement





Wedding Bouquets

OR

Wedding
Table
Centerpieces

































Large Dried Wreath: Has only dried materials, no artificial flowers.









Artificial
Wreath: Can
use artificial
and dried
materials.













Tulsa State Fair

SEASONAL WREATHS















Above: Artificial Wreath

Left: Seasonal Wreath















Non Floral Design


For wreaths that do not have silk or dried flowers arranged on them.

















Wall or Door Swag can be seasonal, novelty or decorative.







There are 2 divisions: Dried and Artificial











Wall or Door Swags: Artificial















Containers for Landscape/Nursery Plants Should be no larger than one gallon.

Plants can be entered in both divisions at OKC But only 1st division at Tulsa:

- Propagated this year (after Jan. 1st)
 OR
- 2. Propagated last year between Jan 1-Dec 31

